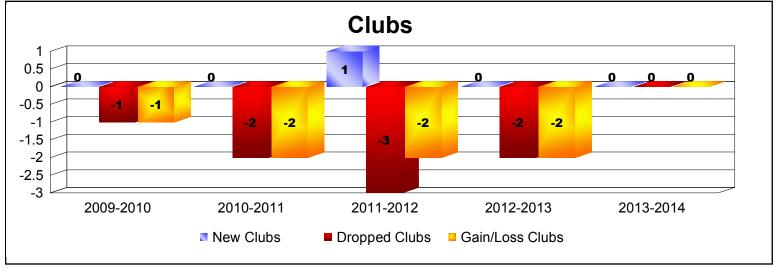
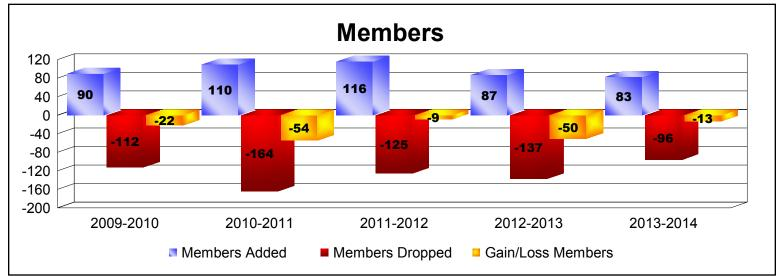
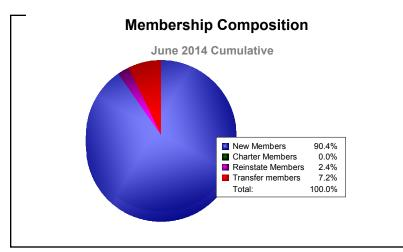
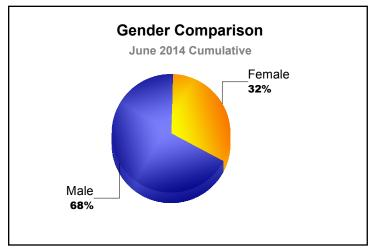
District 20 R1 As of June 2014 Cumulative

Year	New Clubs	Dropped Clubs	Gain/ Loss Clubs	New Members	Charter Members	Reinstate Members	Transfer Members	Total Member Added	Total Members Dropped	Gain/ Loss Members
2009-2010	0	-1	-1	88	0	1	1	90	-112	-22
2010-2011	0	-2	-2	87	0	18	5	110	-164	-54
2011-2012	1	-3	-2	93	20	3	0	116	-125	-9
2012-2013	0	-2	-2	63	0	18	6	87	-137	-50
2013-2014	0	0	0	75	0	2	6	83	-96	-13
Average	0	-2	-1	81	4	8	4	97	-127	-30









MBR0065 Page 1 of 1 9/2/2014 12:32:13PM